# CITY OF NEW SMYRNA BEACH, FL

DEPARTMENTAL BUDGET OVERVIEW

**ADMINISTRATION** 

AUGUST 18<sup>TH</sup>, 2022





#### **ADMINISTRATIVE SERVICES**

- Consist of
  - City Commission
  - City Manager
  - City Attorney
  - City Clerk
  - Finance
  - Human Resources
  - ❖ Business & Economic Development/CRA

# CITY ADMINISTRATION — STAFFING

Department	Personnel
City Commission	5
City Manager	7.5
City Attorney	3
City Clerk	3.5
Finance	9.5
Human Resources	3.5
Business & Economic Development	2



#### **CITY COMMISSION**

<b>Budget Description</b>	FY22	FY23
Personnel	\$295,649	\$277,592
Operating Expenses	\$36,184	\$43,592



#### **CITY MANAGER**

<b>Budget Description</b>	FY22	FY23
Personnel	\$632,221	\$939,426
Operating Expenses	\$77,801	\$83,793

<sup>\*</sup>Personnel Includes Capital Projects Manager, PT CIP Coordinator & PT Grants Writer, which were included in Non-Departmental in FY22



#### **CITY ATTORNEY**

<b>Budget Description</b>	FY22	FY23
Personnel	\$402,884	\$438,260
Operating Expenses	\$45,013	\$47,519



## CITY CLERK

<b>Budget Description</b>	FY22	FY23
Personnel	\$226,452	\$299,862
Operating Expenses	\$216,058	\$206,117



## **FINANCE**

<b>Budget Description</b>	FY22	FY23
Personnel	\$721,383	\$848,179
Operating Expenses	\$267,334	\$293,772



#### **HUMAN RESOURCES**

<b>Budget Description</b>	FY22	FY23
Personnel	\$276,179	\$338,211
Operating Expenses	\$171,187	\$201,122



# **BUSINESS & ECONOMIC DEVELOPMENT**

<b>Budget Description</b>	FY22	FY23
Personnel	\$215,237	\$240,855
Operating Expenses	\$803,156	\$314,264

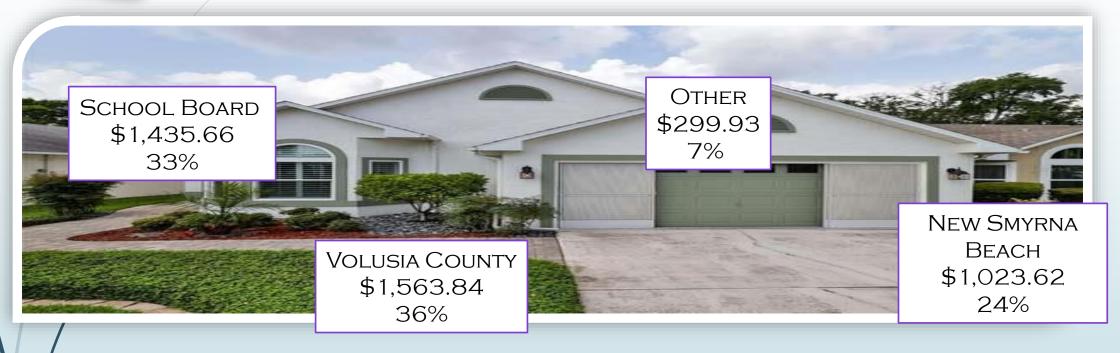


#### **PROPERTY TAXES**

Description FY 2021/2022		FY 2022/2023  Proposed	Change from FY 2021/2022 to FY
/	Current	2022/2023	
General	3.7421	3.9641	0.2220/5.93%
Operating			
2005 Debt	0.2522	0.2176	(0.78%)
Service			
2018 Debt	0.1319	0.1130	(0.89%)
Service			
Total City	4.1262	4.2947	4.08%
Millage			



#### PROPERTY TAX



THE GRAPHIC DISPLAY SHOWS WHAT A HOMEOWNER WOULD PAY IN AD VALOREM TAXES ON A HOMESTEADED PROPERTY IN THE CITY OF NEW SMYRNA BEACH WITH AN ASSESSED TAXABLE VALUE OF \$238,346

SOURCE: VOLUSIA COUNTY PROPERTY APPRAISER WEBSITE. VALUES SHOWN ARE THE 2022 WORKING TAX ROLL VALUES THAT ARE SUBJECT TO CHANGE UNTIL CERTIFIED.

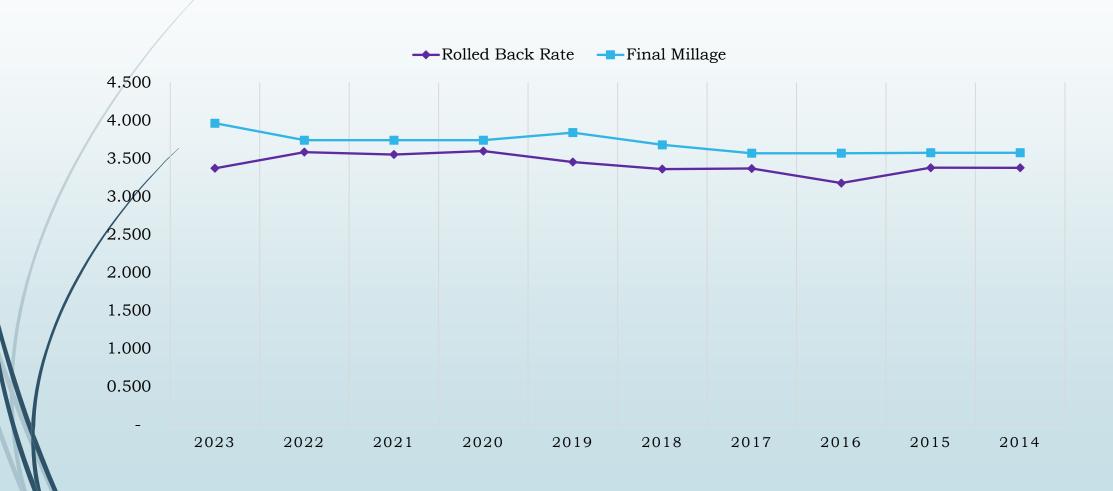


#### PROPERTY TAX

Value of Home	Proposed Millage			
\$100,000	4.2947	\$429,470	\$429.47	
\$200,000		\$858,940	\$859.00	
\$300,000		\$1,288,410	\$1,288.00	
\$400,000		\$1,717,880	\$1,718.00	

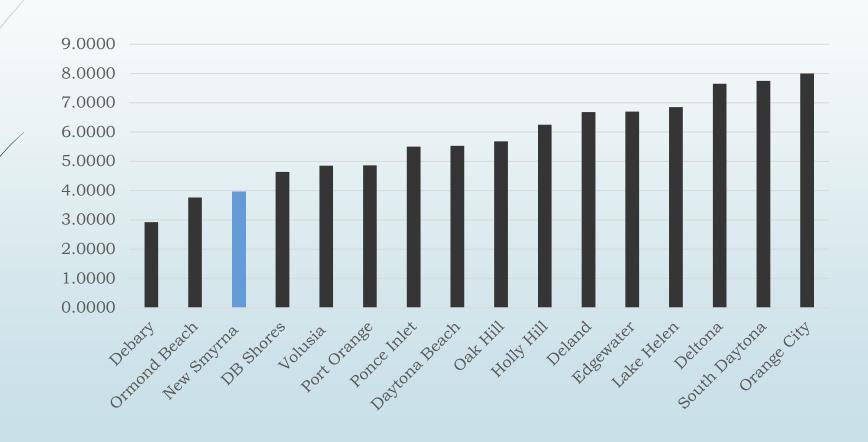


#### ROLL BACK VS FINAL MILLAGE





# COMPARISON OF PROPOSED OPERATING MILLAGE RATE





#### **NEXT STEPS...**

- SEPTEMBER 14TH 5:00PM: PUBLIC HEARING
- ❖ SEPTEMBER 27TH 6:30PM: PUBLIC HEARING